



Turbo 3-26 & Turbo 3-38

The FMB Turbo 3-26 and Turbo 3-38 are Automatic Magazine style Bar Feeders designed for feeding round, square and hexagonal bar material into CNC lathes. Quick change polyurethane guide channels allow for quiet operation at high RPM while feeding round, square or hex bar stock.

These feeders are compatible with all types of sliding or fixed, CNC or cam operated lathes with spindle bores up to 38mm.



Turbo 3-26 & 3-38

Hachinery

The FMB Turbo 3-26 and Turbo 3-38 are automatic bar loading magazines for processing bars in the diameter range of 3-38 mm and in lengths up to 12' or 14' on machine tools.



- The FMB Turbo 3-26 and Turbo 3-38 are designed for automatically feeding round, square and hexagonal bar material into CNC lathes.
- The rugged design of the support is resistant to bending and reduces vibration to a minimum, therefore smooth operation is guaranteed.
- Oil filled polyurethane guide channels provide the ideal guiding system while reducing noise and vibration.
- Bars are placed on the storage table at the side of the guide channel with a loading capacity of 11 inches.
- The guide channel is securely closed with a toggle lever system while machining bars.
- Bars within a larger diameter range can be processed without the change of the bar pusher and guide channel.
- The bar remnant is withdrawn to the back end of the magazine.
 A gripper extracts it out of the bar stock collet.
- Polyurethane guide channels can be changed quickly and easily for feeding other diameters of bar stock.
- Easy options on the operator control panel guarantee the interaction between the bar feeder and the CNC lathe.
 Parameters are clearly shown on the text display.

Quick Change Guide Channels

The guide channel can be changed quickly and easily in about 10 minutes to accommodate other bar stock diameters. Bar stock collet changes can be done less than 2 minutes with the "Pin-On" collet feature.





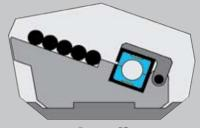
In-feed Control

The new bar is automatically positioned in the lathe ready for facing before the first component is produced. Part to part feedout can be controlled without a dead stop required.

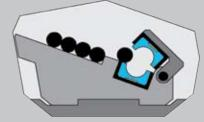
Profiled Material

The feed mechanism is automatically pulsed to ensure the profiled material is successfully located in the lathe collet/chuck.

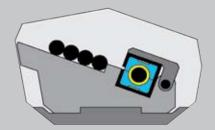
The mode of function of FMB loading magazines



LoadingThe storage capacity is 11 inches.



Bar SeparationThe material is loaded from the bar storage table into the guide channel.



Processing
Support of the bar within the oil-filled guide channel.



o Control

GE FANUC SPS controller with servo motor drive to the feed mechanism. Flexible control of length and rate of feed guarantee the optimum practical and therefore economic use of the magazine.



Roller Steady Rest

This device guides the bar stock between the lathe and bar feeder. Rollers or blocks provide the ideal guiding of round or profiled material. The rollers can be continuously adjusted to the bar diameter and can quickly be replaced with blocks for supporting profiled material.





Bar Stock Alignment Guides

The bar stock alignment guides and seperation device can be quickly adjusted for the choice of other bar diameters. The set-up-time is therefore reduced. The guide channel is closed and locked with a toggle lever system.



o Gripper

A mechanical gripping device is used to both insert the new bar into the bar stock collet and to extract the remnant. It is not necessary to chamfer the bar if it is cleanly cut. No adjustment for bar size is necessary. "Self-Centering".



FMB Guide Channel

The channel is filled with hydraulic oil from the storage tank. The rotation of the bar creates turbulence which keeps it in the center of the channel. The higher the rotation speed the better centralization effect, therefore the magazine will help the lathe to achieve optimum cutting conditions.

If the diameter of the bar stock is close to that of the channel, very little turbulence can be created by rotation and thus the hydrodynamic bearing effect supports the center of the channel.



Turbo 3-26 & 3-38



Technical Data

- Power consumption1.5 kW
- Feed force adjustable, max. 450 N
- Forward feed rate adjustable max. 600 mm/sec
- Return feed rate 1000 mm/sec
- Loading time26 sec (for 12' bars)
- Oil capacity
 80 liters (22 gallons)
- Oil viscosity
 ISO 150 cST
- Operating voltage 230 V/60 Hz
- Compressed air supply6 bar (90psi)
- Compressed air consumption approx. 10 liters per loading action
- Weight without oil
 3800 mm 1400 kg (3,080 lbs)
- Remnant length420 mm max. (15.7 inches)

Options Available

- Maximum Bar Length FMB Turbo 3-26 and 3-38: 3800 (12'5") 4200 mm (13'8")
- Bar Diameter Range3-26 mm and 3-38 mm

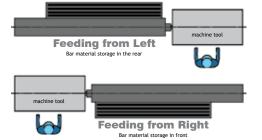
Loading Configurations

Type A/D - Standard





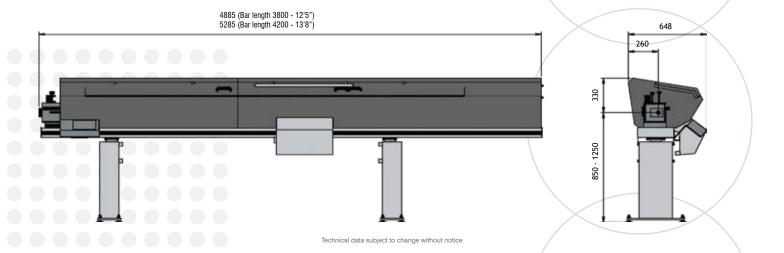
Type B/C - Optional



Standard Guide Channel Sizes

		Maximum Bar Size Capacity (mm) Round Hex Square			
Turbo 3-38	Channel Size	Diameter	A/F	A/F	
	7	5(7)	4(6)	3(5)	Tirbo 3-26
	10	8(10)	7(8)	5(7)	
	12	10(12)	8(10)	7(8)	
	15	13(15)	11(13)	9(10)	
	18	16(18)	13(15)	11(12)	
	20	18(20)	15(17)	12(14)	
	25	23(25)	20(21)	16(17)	
	26	24(26)	20(22)	17(18)	
	32	28(32)	24(27)	19(22)	
	36	32(36)	27(31)	22(25)	`
	38	35(38)	29(33)	24(27)	

(*) Diameters in brackets can be achieved if bar ends are turned down or if forward ejection of the bar remnant is possible.



EDGE TECHNOLOGIES O A DIVISION OF HYDROMAT INC.

11600 ADIE ROAD MARYLAND HEIGHTS, MO 63043